

COLOUR YOUR LIFE

Colours are a big part of our lives as we choose and observe them every day: what you wear, what is in your home and the different colours of nature. The most important thing is that you are happy with the colours in your life.

We have a wide selection of floors in many different colours; these floors beautifully match so many of the trend colours, but are also timeless colours that have been around for a while.


Interior designer and influencer Camilla has joined our campaign and offers her advice on how to choose colours for your

home. She runs the Instagram account @designlogg with a lot of different DIY projects and a focus on interiors.

Bring natural colours inside with a wooden floor and have fun combining them with the colours of the interior you prefer!

Your style. Your floor!





When choosing a floor for my customers, I look at their requirements, their preferred style, area of use, colour palette and how to make a clear picture of the whole room or house. One piece of advice that helps when you are redecorating is to think about the feeling you want the room to give you.

When choosing wall colours, think about how they would fit in with the floor. Use colour samples and put them against the floor before you make up your mind. I would suggest creating your own colour palette or a mood board with the different materials you are interested in. It will make your redecoration process a lot easier!

If you choose a cold colour to go with a warm floor the wall and the floor will be more separated; each element will be its own star. Warm colours with a warm floor merge more into each other. The elements are more like-minded. Warm and cold colours can also be mixed. It all depends on whether you want to create a contrast or have a more harmonic look.

The floor is one of the largest surfaces in your room and will affect how the room looks; that's why we call it a main colour.

You can also choose skirtings in the same colours as the floor. This will enhance the feeling of the floor and give a nice flow to your room.











































'When choosing wall colours, think about how they would tone with the floor. Use colour samples and hold them next to the floor before you make up your mind.'

Interior designer and influencer Camilla Bakken

Choose your floor colour

Colour your life with our floor choice! From light to dark, cold to warm, and calm to lively, here are some of our finest floors with great variation. These products will be a stunning match to different trend colours as well as timeless colours or interiors.

PRODUCTS WITH LIVE PURE







Oak Warm Grey

Oak Semi Smoked







Live Pure lacquer

Parquet flooring with Live Pure surface treatment makes use of an innovative technology, giving the floor an ultra-matt finish. Live Pure is a lacquered surface treatment that protects the floor from dust, dirt, liquids and chemical agents through application to the parquet.

PRODUCTS WITH LIVE NATURAL









(2) (3) (4) (4)





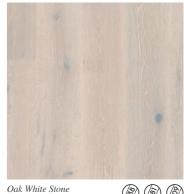




Oak Authentic



Live Natural Oil





Live Natural oil

Oak Senses

Live Natural is a ready-to-use oil based on valuable ingredients such as sunflower, thistle and soybean oil as well as natural waxes (carnauba, candelilla).

Formats

We offer our floors in different formats. Choose the width that you think is the best size for your room or even combine different widths for an attractive varied look.



3-layer parquet

- PLANK 138 14 x 138 x 2200 MM
- PLANK 181 14 x 181 x 2200 MM
- PLANK CASTLE
 14 x 209 x 2200 MM
- CHALETINO 15 x 300 x 2750 MM



5G Click locking system

Take advantage of the 5G Click - the rapid locking technology.

The best choice for floating installation.

- A quicker and easier way to install single boards without tools.
- Significantly reduces installation time.
- The clear 'click' sound lets you know when installation is complete.
- Also suitable for full-surface gluing onto the subfloor.



5G Click

Every single board can be pressed down individually.

The clear 'click' sound confirms that the board is installed properly.

Environment

Hardwood flooring is a natural product. As a company that works with wood, BOEN has been entrusted with upholding an important legacy.



BOEN flooring is a product of natural materials. Respect for nature and for the requirement of environmental sustainability is reflected in our processing and management of raw materials. BOEN is constantly seeking methods for processing the raw materials in the most gentle and sustainable manner possible.

The raw materials processed at BOEN come from sustainable forests and other controlled sources. Beyond that, the BOEN factories have implemented a chain-of-custody system in accordance with the FSC^TM standards. The Forest Stewardship Council is a well-known forest certification scheme.

BOEN's production methods are noted for their quality and excellent use of resources. The timber is quickly transported to the sawmill and cut, so that the drying process can start as soon as possible, thereby avoiding discoloration. The wood is dried under monitored conditions. This allows us to guarantee the highest degree of stability for our floors.

Multilayer hardwood flooring provides considerable savings in resources compared to solid hardwood flooring. The use of hardwood is limited to the wear layer. Three-fifths of our parquet is based on spruce and pinewood. Sawn and planed chips are by-products that occur naturally and are used in the factory's heating systems for the drying kilns, hot water supply and fuel pellets.

The German Blue Angel label has been awarded to BOEN, confirming that our manufacturing methods produce minimal amounts of waste gas and consequently contribute to a good interior climate.

OUR CERTIFICATES



Across the globe, the Forest Steward-ship CouncilTM, FSCTM, promotes an approach to forest management that is environmentally appropriate, socially beneficial and economically viable.

The companies within the BOEN Group

have implemented a chain-of-custody system in accordance with the standards of the FSC and are

able to supply FSC-certified products. BOEN supplies products with the FSC Mix 70% label. All of the products are available as FSC-certified on request only. Our Group licence code is FSCTM C009732, certificate number SGSCH-COC-001535.

www.fsc.org, FSC – the mark of responsible forestry.



The Real Wood logo is administered exclusively by authorised manufacturers belonging to the European Federation of the Parquet Industry (FEP). The decision in favour of real wood has ecological benefits.



Products with the *Der blaue Engel (Blue Angel)* seal of quality contain very low levels of emissions in order to ensure a healthy indoor climate.



The international standard specifies the requirements for an environmental management system with which an organisation can improve its environmental friendliness, fulfil its legal and other obligations, and achieve its environmental goals.



Experience what your new floor will look like in your room. Play with alternatives in our digital showroom. Find your dream floor on boen.com now.

BOEN Main Office

BOEN AS 4658 Tveit, Norway Phone: +47 38 06 66 00

Region: Scandinavia

BOEN Bruk AS 4658 Tveit, Norway Phone: +47 38 06 66 00

Region: Western Europe

BOEN Parkett Deutschland GmbH & Co. KG Papenkamp 2-6, 23879 Mölln, Germany Phone: +49 4542 8003 0

Regions: Central and Eastern Europe

UAB Bauwerk Boen Šiltnamių g. 6, 21411 Kietaviškės, Elektrėnų sav. Lithuania Phone: +370 686 55155

Region: France

BOEN Service Commercial France 1, Place de l'Abattoir F - 67190 Mutzig, France Phone: +33 3 88 99 36 45

Regions: UK, Republic of Ireland

BOEN UK LTD 320-322 Beech Drive, Hartlebury Trading Estate, Hartlebury, Worcestershire, DY10 4JB Phone: +44 (0) 800 652 5280

Regions: USA and Canada

BOEN Hardwood Flooring Inc. 1156 Pelican Bay Drive Daytona Beach, FL 32119 Toll free: +1 877 638 3078

Region: Asia

BOEN Asia Unit 1302D, 13/F Block B, Seaview Estate, 4-6 Watson Road, North Point, Hong Kong Phone: +852 2367 1000 / 1012

